

Community Reinvestment Act

Public File

COMMUNITY REINVESTMENT ACT PUBLIC FILE

Table of Contents

- 1. All written comments received from the public for the current year and each of the prior two calendar years that specifically relate to the bank's performance in helping to meet community credit needs, and any response to the comments by the bank.
- 2. A copy of the public section of the bank's most recent CRA Performance Evaluation prepared by prepared by the Board.
- 3. A list of the bank's branches, their street addresses, and geographies.
- 4. A list of branches opened or closed by the bank during the current year and each of the prior two calendar years, their street addresses, and geographies.
- 5. A list of services (including hours of operation, available loan and deposit products, and transaction fees) generally offered at the bank's branches and descriptions of material differences in the availability or cost of services at particular braches, if any.
- 6. A map of each assessment area showing the boundaries of the area and identifying the geographies contained within the area, either on the map or in a separate list.
- 7. The bank's loan to deposit ratio for each quarter of the prior calendar year and, at its option, additional data on its loan to deposit ratio.
- 8. A copy of the HMDA Disclosure Statement provided by the Federal Financial Institutions Examination Council pertaining to the bank for each of the prior two calendar years.

CRA RELATED WRITTEN COMMENTS

LIBERTY NATIONAL BANK CRA STATEMENT

INTRODUCTION

Liberty National Bank is a full-service commercial bank that maintains its headquarters in Lawton, Oklahoma. We are committed to addressing the credit and deposit needs of our delineated service area. Our lending procedures result in our providing credit consistent with safe and sound banking policies to our delineated communities. We are strongly committed to compliance with the Community Reinvestment Act in both letter and spirit. Our commitment is based on a great deal more than simply complying with the law; we recognize that we are a part of the communities we serve, and that only by assuring that all segments of the communities we serve remain strong can we as an institution be socially and economically secure.

The bank's commitment to community reinvestment has resulted in our initiating and participating in programs designed to stimulate lending activities and to ensure that our products and services are available to all segments of our delineated communities. Particular care is taken to assure that low- and moderate-income consumers and small businesses and farms are included in our marketing and outreach programs. To fulfill our responsibilities to the community, we offer a full range of commercial and consumer services to individuals, small and large businesses, small and large farms, governmental entities and nonprofit organizations throughout our trade area.

The bank will provide all of these services to qualified businesses and individuals. We will work closely in the future, as we have to date, with local community groups, individual community members, civic organizations, and neighborhoods to continue to define the credit needs of our communities and to design products and services to help meet those needs.

We are continually monitoring our performance to ensure that we meet both the letter and spirit of the Community Reinvestment Act. We welcome your comments and suggestions in helping us achieve this goal.

LIBERTY NATIONAL BANK COMMUNITY REINVESTMENT ACT POLICY

STATEMENT OF PURPOSE

- A. To implement the rules and regulations issued by the Comptroller of the Currency (12CFR part 25) and promulgated pursuant to the enactment of the Community Reinvestment Act of 1977 (12 U.S.C.S. 2901 ET Seq.)
- B. To adopt a Community Reinvestment Act (CRA) statement in order that Liberty National Bank may continue to help meet the credit needs of this community and assessment area, including low- and moderate-income neighborhoods, consistent with safe and sound banking practices.
- C. The primary consideration in extending credit is the creditworthiness of the applicant without regard to the applicant's sex, marital status, race, color religion, national origin, age (provided the applicant has the capacity to contract), the applicant's receipt of income derived from any public assistance program or the applicant's exercise, in good faith of any right under the Consumer Credit Protection Act.

COMMUNITY REINVESTMENT ACT NOTICE LIBERTY NATIONAL BANK 629 SW "C" AVENUE LAWTON, OKLAHOMA 73501

Under the Federal Community Reinvestment Act (CRA), the Comptroller of the Currency evaluates our record of helping to meet the credit needs of this community consistent with safe and sound operations. The Comptroller also takes this record into account when deciding on certain applications submitted by us.

Your involvement is encouraged.

You are entitled to certain information about our operations and our performance under the CRA, including, for example, information about our branches, such as their location and services provided at them; the public section of our most recent CRA Performance Evaluation, prepared by the Comptroller; and comments received from the public relating to our performance in helping to meet community credit needs, as well as our responses to those comments. You may review this information today.

At least 30 days before the beginning of each quarter, the Comptroller publishes a nationwide list of the banks that are scheduled for CRA examination in that quarter. This list is available from the Deputy Comptroller, Southern District, 500 N Akard St., Suite 1600, Dallas, TX. 75201. You may send written comments about our performance in helping to meet community credit needs to Michael T. Bucher, CRA Officer, 629 SW "C" Avenue, Lawton, Oklahoma 73501 and Deputy Comptroller, Southern District, 500 N. Akard St., Suite 1600, Dallas, TX. 75201. Your letter, together with any response by us, will be considered by the Comptroller in evaluating our CRA performance and may be made public.

You may also ask to look at any comments received by the Deputy Comptroller. You may also request from the Deputy Comptroller an announcement of our applications covered by the CRA filed with the Comptroller. We are an affiliate of B.O.E. Bancshares, Inc., a bank holding company. You may request from the Federal Reserve Bank of Kansas City, 1 Memorial Drive, Kansas City, Mo. 64198 an announcement of applications covered by the CRA filed by bank holding companies.

LIBERTY NATIONAL BANK CRA PERFORMANCE

Liberty National Bank has formulated a diverse group of knowledgeable lenders to support our commitment to consumer, real estate and agricultural purpose loans.

Liberty National Bank is an authorized Small Business Administration lender.

STATEMENT

This statement was prepared in response to the Community Reinvestment Act (CRA) and is intended for the information of all members of our assessment area. The following is a summary of the efforts of the bank to comply with the regulations and to meet the credit needs of our banking assessment area.

The following is a description of our current efforts in helping to meet the assessment area credit needs, including special credit-related programs.

Invest in State and Municipal Bonds.

Small consumer loans to low to moderate income persons are evidenced throughout the bank's files. As part of our Community Reinvestment Act Program, we monitor our loan-to-deposit and credit denial activity on a regular basis to ensure the assessment areas banking needs are being met without discrimination on any basis.

Steps taken by Liberty National Bank to specifically help meet the credit needs of low to moderate income entities include:

- We have designed and offered our mortgage products to meet the credit needs of our assessment area.
- Loan officers contact local Realtors to explain the loan products available at Liberty National Bank.

We will work closely in the future, as we have to date, with community leaders and civic organizations to continue to define the credit needs of our assessment area and to design products and services to help meet those needs

In an attempt to inform our assessment area of the types of products, services and available credit and efforts to implement the CRA policies, the following steps have been taken:

- Contact with local Realtors
- Contact with local civic and government officials
- Contact with local ministers
- Strives to place digital/print/TV/email/direct mail/social media marketing messages in our branch locations and the surrounding areas.
- Lobby posters
- Brochures

LIBERTY NATIONAL BANK NEW PRODUCT LIST

Liberty National Bank has expanded its deposit products to include the following:

Classic Club Account – 2014 ACH Direct Deposit – 1996

Elite Checking Account – 2014

VISA Debit Card -- 1998 UChoose – 2018

Internet Banking – 2004

CardValet – 2018

Business Online Banking – 2006

Mobile Deposit – 2018 Check Free (Internet Bill Pay) – 2006

Originate (online account opening) – 2019 Merchant Capture – 2009

Card Hub – 2023

Notifi – 2019

Business Debit Card – 2010

Zelle – 2019

Visa Gift Cards – 2011

Kasasa Checking Accounts - 2021

Reloadable Debit Cards – 2011

Mobility Banking – 2013

Texas IOLTA - 2023

Instant Issue Debit Cards – 2013

Round-Up to Savings - 2024

Liberty National Bank has expanded its loan products to include the following:

Home Equity Lines of Credit – 2018

COMMUNICATIONS WITH THE COMMUNITY ABOUT DEPOSIT AND CREDIT NEEDS

Liberty National Bank's officers, employees, and directors are committed to community services. Our officers, employees, and directors volunteer their time to serve on various boards of community organizations. They are actively involved in civic, church, school, hospital, city and county government activities, community action groups, industrial boards, and senior citizens groups throughout our assessment area. Through our extensive contact with others in our community and throughout the state, our bank is able to obtain information that helps us make decisions with respect to how to best meet the needs of our communities.

Liberty National Bank is actively involved in working with community development programs and related organizations. These efforts assist in the coordination of special programs which provide financial and technical assistance to low- and moderate-income individuals within the community. Liberty National Bank responds to the financing needs of projects sponsored by our local churches, community development organizations, and other nonprofit organizations. Meeting rooms are available at all our branch locations and are often used by such organizations to accommodate their needs for larger meeting facilities.

Liberty National Bank's directors and officers meet frequently with community leaders and advocacy organizations in areas within our delineated communities. We frequently solicit opinions from community leaders, religious organizations, and concerned individuals to assist us in ascertaining local credit needs and to help evaluate the effectiveness of our products, services, and marketing efforts.

**A record of Liberty National Bank's directors, officers, and employees' community involvement may be found on the following pages.

INVOLVEMENT OF OFFICERS AND EMPLOYEES

Liberty National Bank officers and employees are expected to be involved and participat in civic, cultural, and service organizations and to help support the communities it serves.

The following is a description of the bank's efforts to ascertain the credit needs of our communities, including efforts to communicate with members of these communities.

Liberty National Bank contributes technical assistance, staff time, and financing services as well as money and services to various organizations in the communities it serves.

Bank directors, officers, and employees make every effort to be informed of the credit needs of the bank's delineated area through active involvement in community organizations, business meetings, and daily contact with business leaders and customers of the bank. In addition, our employees serve a number of organizations with many of our officers, employees, and directors volunteering their time to serve on various boards of community and county organizations. These include but are not limited to:

Local Chamber of Commerce
Comanche Memorial Hospital Foundation
Lawton Public Schools Foundation
Great Plains Vo-Tech Foundation
Various Religious Organizations
United Way
Various Economic Development Committees

CREDIT POLICY STATEMENT

Liberty National Bank provides credit to local communities a basis that is consistent with safe and sound operations in a fair manner. Included in the credit which Liberty National Bank extends are loans to consumers, businesses, and government entities in accordance with uniform, non-discriminatory credit standards. Our loan policies are identical at all branch offices. We offer all bank products at each branch location.

Economic conditions may result in changes in the terms and conditions affecting the loans we make. We do not restrict any of our products to current customers of the bank and do not anticipate doing so in the future. Should unusual economic conditions result in our inability to adequately serve only our current customers, we may implement a temporary policy restricting some of our services and products to the then current customers of the bank. Should such a policy be implemented, it would remain in effect only for as long as those economic conditions continue.

It is the policy of Liberty National Bank not to discriminate against any applicant on the basis of sex, marital status, race, color, religion, national origin, sexual orientation, age (provided the applicant has the capacity to enter into a binding contract), receipt of income from public assistance, and good faith exercise of rights under the consumer protection act. Therefore, all credit requests and credit applications will be considered with primary consideration in extending credit being the credit worthiness of the applicant.

COMMUNITY EDUCATIONAL NEEDS

Liberty National Bank strives to educate the community regarding financial matters utilizing the following methods.

- 1. Educational brochures in our lobby.
- 2. Lectures at community civic organizations.
- 3. Educational material on our website.
- 4. Speaking with students at local schools.
- 5. Meetings on products and services and the community's needs.

INTERMEDIATE SMALL BANK

PUBLIC DISCLOSURE

September 28, 2022

COMMUNITY REINVESTMENT ACT PERFORMANCE EVALUATION

Liberty National Bank Charter 23516 629 SW C Avenue Lawton, OK 73501

Office of the Comptroller of the Currency The Park Harvey Building 301 NW 63rd St., Ste 490 Oklahoma City, OK 73116

NOTE: This document is an evaluation of this institution's record of meeting the credit needs of its entire community, including low- and moderate-income neighborhoods, consistent with safe and sound operation of the institution. This evaluation is not, and should not be construed as, an assessment of the financial condition of this institution. The rating assigned to this institution does not represent an analysis, conclusion, or opinion of the federal financial supervisory agency concerning the safety and soundness of this financial institution.

Table of Contents

Overall CRA Rating	
Description of Institution	
Scope of the Evaluation	
Discriminatory or Other Illegal Credit Practices Review	
State of Oklahoma	
Community Development Test	
Appendix A: Scope of Examination	
Appendix B: Summary of MMSA and State Ratings	
Appendix C: Definitions and Common Abbreviations	
Appendix D: Tables of Performance Data	

Overall CRA Rating

Institution's CRA Rating: This institution is rated Satisfactory

The lending test is rated: Satisfactory

The community development test is rated: Satisfactory

The major factors that support this rating include:

- The Lending Test rating is based on the two full-scope assessment areas (AAs) in the state of Oklahoma.
- The loan-to-deposit (LTD) ratio is reasonable.
- A majority of the loans were originated inside the bank's AA.
- The geographic distribution of loans reflects reasonable distribution throughout the bank's AAs.
- The distribution of loans to individuals of different incomes and businesses of different sizes reflects reasonable distribution.
- The Community Development (CD) Test rating is based on the two full-scope AAs in the state of Oklahoma.
- CD activities reflect adequate responsiveness to the needs of communities within the bank's AAs.

Loan-to-Deposit Ratio

Considering the bank's size, financial condition, and credit needs of the AAs, the bank's loan-to-deposit ratio is reasonable.

The quarterly average net LTD ratio for Liberty National Bank (LNB or bank) from March 31, 2019, to December 31, 2021 (the evaluation period) was 72.81 percent. LNB's LTD ranged from a high of 83.45 percent in the third quarter of 2019 to a low of 64.51 percent in the second quarter of 2021. LNB's average was in line with similar-sized banks that share some or all of the same market area as LNB. Similar-sized banks had an average LTD of 76.53 percent over the evaluation period with ratios ranging from an average low of 66.42 percent and a average high of 87.20 percent.

Bank	Asset Size	Average LTD
Liberty National Bank	978,769	72.81
First Bank and Trust Company	799,781	87.20
The First National Bank and Trust Company	986,168	66.42
NBC Oklahoma	889,382	79.69
Quail Creek Bank	826,696	72.79

LNB's LTD ratio showed a generally downward trend over the evaluation period as the ratio was heavily impacted by the COVID-19 pandemic. In 2020 LNB saw increases to loan balances from

originated Small Business Association Payment Protection Program (PPP) loans and, later, an increase in deposit balances as depositors received federal pandemic-related stimulus funds and financial support. The federal government later forgave the PPP loans, but the depositors did not spend the funds as fast as expected which reduced the LTD ratio further.

Lending in Assessment Area

A majority of the bank's loans are inside its assessment areas (AAs).

The bank originated or purchased 66.5 percent of its total loans inside the bank's AAs during the evaluation period. This analysis is performed at the bank, rather than the AA, level. This percentage does not include extensions of credit by affiliates that may be considered under the other performance criteria.

Lending Inside and Outside of the Assessment Area										
	N	lumber o	of Loans		Dollar Amount of Loans \$(000s)					
Loan Category	Insid	de	Outsi	de	Total	Insid	e	Outsic	le	Total
	#	%	#	%	#	\$	%	\$	%	\$(000s)
Home Mortgage	398	73.6	143	26.4	541	75,937	70.3	32,040	29.7	107,977
Small Business	563	62.2	342	37.8	904	164,740	36.5	286,735	63.5	451,475
Total	961	66.5	485	33.5	1,445	240,677	43.0	318,775	57.0	559,452

Description of Institution

Liberty National Bank (LNB) is a community bank headquartered in Lawton, Oklahoma. It is a subsidiary of B.O.E. Bancshares, Incorporated, a one-bank holding company, also headquartered in Lawton, Oklahoma. The main bank and drive through are located at 629 SW C Avenue, Lawton, Oklahoma. There are another seven full-service branches with drive throughs in Lawton, Elgin, Chickasha, Blanchard, and Apache. There are Automated Teller Machines (ATMs) at each of the eight bank locations and 15 additional stand-alone ATMs throughout the bank's AAs. Since the previous performance evaluation, LNB has opened one new branch in Oklahoma City and added an ATM at the same location. No other locations have been opened or closed during the evaluation period. See the tables below for a complete list of branch and ATM locations.

LNB Branch Locations						
Location	Address	City				
Lawton – Main Office	629 S.W. C Ave.	Lawton, OK				
Lawton – Gore Branch	4005 W. Gore Blvd.	Lawton, OK				
Lawton – Medicine Park Branch	23975 State Highway 49	Lawton, OK				
Elgin Branch	8232 State Highway 17	Elgin, OK				
Chickasha Branch	1924 4 th St.	Chickasha, OK				
Blanchard Branch	1525 N Council Rd.	Blanchard, OK				
Apache Branch	1112 S Coblake St.	Apache, OK				
Oklahoma City Branch	13300 S. Pennsylvania Ave.	Oklahoma City, OK				

LNB ATM Locations					
Location	Address	City			
Alex – Chisholm Corner	609 State Highway 19	Alex			
Apache – Branch	1112 S. Coblake	Apache			
Apache – Chisholm Center	614 Apache Trail	Apache			
Blanchard – Branch	1525 N. Council Rd.	Blanchard			
Chickasha – Branch	1924 S. 4 th St.	Chickasha			
Chickasha – The Turnaround	714 E. Choctaw Rd.	Chickasha			
Chickasha – Playtime Lanes	3501 S. 4 th St.	Chickasha			
Chickasha – Grady County Courthouse	326 W Choctaw Ave.	Chickasha			
Dibble – Kim & Kevin's Store	12283 State Highway 39	Dibble			
Elgin – Branch	8232 State Highway 17	Elgin			
Fletcher	102 State Highway 277	Fletcher			
Lawton – Cache Rd.	4401 N.W. Cache Rd.	Lawton			
Lawton – Hop N Sack	2 S.E. 45 th St.	Lawton			
Lawton – Comanche County Fairgrounds	920 S.W. C Avenue	Lawton			
Lawton – Main Branch	701 S.W. C Avenue	Lawton			
Lawton – Comanche County Memorial Hospital	3401 W. Gore Blvd.	Lawton			
Lawton – Ft. Sill Municipal Airport	3401 S.W. 11 th St.	Lawton			
Lawton – Gore Branch	4005 W. Gore Blvd.	Lawton			
Lawton – Comanche County Courthouse	315 S.W. 5 th St.	Lawton			
Lawton – Burgess Grill	617 S.W. C Avenue	Lawton			
Lawton – E. Gore	2308 E. Gore Blvd.	Lawton			
Lawton – Medicine Park Branch	23975 State Highway 49	Lawton			
Oklahoma City – Branch	13300 S. Pennsylvania Ave.	Oklahoma City			

LNB's primary focus is to serve commercial and agricultural customers in Comanche, Cotton, Cleveland, Grady, McClain, Caddo, and Stephens counties. LNB meets these lending needs by providing traditional loan and deposit products and services, as well as online banking, internet bill-pay, mobile banking, and telephone banking. The bank also offers various government guaranteed loan products. Bank lobby and drive through services are offered Monday through Friday 8:00 A.M. to 5:00 P.M. at all locations. Limited Saturday hours are offered at all drive throughs.

As of December 31, 2021, the bank's total assets equaled \$907 million, of which \$552 million, or 61 percent, includes various types of loans to individuals, commercial businesses, and agricultural related enterprises. LNB's portfolio consists of the following:

Loan Portfolio Composition as of December 31, 2021				
	\$ (000)	% of Portfolio		
Real Estate Loans	433,722	77.57		
Commercial/Business Loans	83,865	14.99		
Agricultural Loans	26,043	4.66		
Other Loans	7,925	1.42		
Consumer Loans	7,584	1.36		
Total Loans	559,139	100.00		

There are no legal, financial, or other factors impeding the bank's ability to help meet the credit needs in its AAs. A "Satisfactory" rating was assigned to LNB at the last CRA performance evaluation performed as of September 3, 2019.

Scope of the Evaluation

Evaluation Period/Products Evaluated

We completed a full-scope review of LNB's CRA activities in its AAs under the Intermediate Small Bank CRA procedures which include a lending test and a CD test. The lending test evaluates the bank's record of meeting the credit needs of the bank's AAs through its lending activities. The CD test evaluates the bank's responsiveness to CD needs in its AAs through qualified CD lending, investments, donations, and services.

Conclusions regarding the lending test are based on samples of business and residential real estate loans originated between January 1, 2019, and December 31, 2021 (evaluation period). Conclusions regarding the CD test are based on the bank's CD activities during the same period.

Selection of Areas for Full-Scope Review

In each state where the bank has an office, one or more of AAs within that state was selected for a full-scope review. For purposes of this evaluation, bank delineated assessment areas located within the same metropolitan statistical area (MSA), multistate metropolitan statistical area (MMSA), or combined statistical area (CSA) are combined and evaluated as a single AA. Similarly, bank delineated non-MSA AAs within the same state are combined and evaluated as a single area. These combined AAs may be evaluated as full- or limited-scope. Refer to the "Scope" section under each State Rating for details regarding how full-scope AAs were selected. Refer to Appendix A, Scope of Examination, for a list of full- and limited-scope AAs.

Ratings

The bank's overall rating is a blend of the state ratings, and where applicable, multistate ratings.

LNB has two full-scope rating areas, the Lawton MSA AA and the OKC Partial MSA AA, and one limited-scope area, the Oklahoma Non-MSA AA. The Lawton MSA AA will receive more weight in the overall performance conclusion as LNB has operated in the AA since its incorporation.

The MMSA rating and state ratings are based on performance in all bank AAs. Refer to the "Scope" section under each state and MMSA Rating section for details regarding how the areas were weighted in arriving at the respective ratings.

Discriminatory or Other Illegal Credit Practices Review

Pursuant to 12 CFR 25.28(c) in determining a national bank's or federal savings association's (collectively, bank) CRA rating, the OCC considers evidence of discriminatory or other illegal credit practices in any geography by the bank, or in any AA by an affiliate whose loans have been considered as part of the bank's lending performance. As part of this evaluation process, the OCC consults with other federal agencies with responsibility for compliance with the relevant laws and regulations, including the U.S. Department of Justice, the U.S. Department of Housing and Urban Development, and the Consumer Financial Protection Bureau, as applicable.

The OCC has not identified that this institution (or any affiliate whose loans have been considered as part of the institution's lending performance) has engaged in discriminatory or other illegal credit practices that require consideration in this evaluation.

The CRA performance rating was not lowered as a result of these findings. We considered the nature, extent, and strength of the evidence of the practices; the extent to which institution had policies and procedures in place to prevent the practices; and the extent to which the institution has taken or has committed to take corrective action, including voluntary corrective action resulting from self-assessment; and other relevant information.

The OCC will consider any information that this institution engaged in discriminatory or other illegal credit practices, identified by, or provided to the OCC before the end of the institution's next performance evaluation in that subsequent evaluation, even if the information concerns activities that occurred during the evaluation period addressed in this performance evaluation.

State Rating

State of Oklahoma

CRA rating for the State of Oklahoma¹: Satisfactory

The Lending Test is rated: Satisfactory

The Community Development Test is rated: Satisfactory

The major factors that support this rating include:

• LNB's distribution of loans to small businesses and home mortgage borrowers of low- and moderate-income levels reflects reasonable distribution.

- LNB's distribution of loans to small businesses and home mortgage borrowers in low- and moderate-income geographies reflects reasonable distribution.
- A majority of LNB's loans were made inside their AA.
- CD loans, investments, and services reflect excellent responsiveness to the needs of the AAs.

Description of Institution's Operations in Oklahoma

The bank operates eight locations and 23 ATMs in the three AAs in the State of Oklahoma. The bank's primary focus overall is commercial lending in addition to the traditional suite of loan and deposit products to meet the needs of the communities in which they serve. Primary loan products in all three AAs were similar so home mortgages and small business loans were chosen for analysis.

The assessment areas (AAs) in this performance evaluation (PE) are the Lawton MSA AA, the OKC Partial MSA AA, and the Oklahoma Non-MSA AA. The Lawton MSA AA consists of Comanche and Cotton Counties and all census tracts (CTs) within those counties. The Lawton MSA AA has three low-income CTs, 10 moderate-income CTs, 14 middle-income CTs, seven upper-income CT, and one not rated CT. The OKC Partial MSA AA consists of Cleveland, Grady, and McClain Counties and all CTs within those counties. This AA is a portion of the overall OKC MSA. The OKC Partial MSA AA has one low-income CT, 13 moderate-income CT, 38 middle-income CTs, 25 upper-income CTs, and one not rated CT. The Oklahoma Non-MSA AA consists of Caddo and Stephens Counties and all CTs within those counties. The Oklahoma Non-MSA AA has zero low-income CTs, one moderate-income CT, 15 middle-income CTs, and four upper-income CTs.

¹ This rating reflects performance within the state. The statewide evaluations do not reflect performance in the parts of those states contained within the MMSA.

Lawton MSA AA

Table A – Demographic Information of the Assessment Area								
Assessment Area: Liberty NB Lawton MSA 2021								
#	Low % of #	Moderate % of #	Middle % of #	Upper % of #	NA* % of #			
34	8.8	29.4	38.2	20.6	2.9			
131,643	6.1	22.7	43.8	27.3	0.1			
54,500	6.6	24.0	41.8	27.6	0.0			
25,725	3.9	15.6	43.2	37.2	0.0			
19,944	9.6	32.1	40.0	18.2	0.0			
8,831	7.7	30.0	41.9	20.5	0.0			
7,160	4.9	31.8	35.2	27.9	0.2			
361	2.2	12.5	33.2	52.1	0.0			
30,017	22.6	18.1	18.7	40.7	0.0			
45,669	23.8	16.3	17.8	42.1	0.0			
	\$57,051	Median Housir	ng Value		\$108,669			
		Median Gross	Rent		\$767			
		Families Belov	v Poverty L	evel	13.9%			
	# 34 131,643 54,500 25,725 19,944 8,831 7,160 361 30,017	# Low % of # 34 8.8 131,643 6.1 54,500 6.6 25,725 3.9 19,944 9.6 8,831 7.7 7,160 4.9 361 2.2 30,017 22.6 45,669 23.8	# Low % of # Moderate % of # 34 8.8 29.4 131,643 6.1 22.7 54,500 6.6 24.0 25,725 3.9 15.6 19,944 9.6 32.1 8,831 7.7 30.0 7,160 4.9 31.8 361 2.2 12.5 30,017 22.6 18.1 45,669 23.8 16.3 \$57,051 Median Housin	# Low % of # Moderate % of # 34 8.8 29.4 38.2 131,643 6.1 22.7 43.8 54,500 6.6 24.0 41.8 25,725 3.9 15.6 43.2 19,944 9.6 32.1 40.0 8,831 7.7 30.0 41.9 7,160 4.9 31.8 35.2 361 2.2 12.5 33.2 30,017 22.6 18.1 18.7 45,669 23.8 16.3 17.8 \$57,051 Median Housing Value Median Gross Rent	# Low % of # Moderate % of # Wo of # 20.6 34 8.8 29.4 38.2 20.6 131,643 6.1 22.7 43.8 27.3 54,500 6.6 24.0 41.8 27.6 25,725 3.9 15.6 43.2 37.2 19,944 9.6 32.1 40.0 18.2 8,831 7.7 30.0 41.9 20.5 7,160 4.9 31.8 35.2 27.9 361 2.2 12.5 33.2 52.1 30,017 22.6 18.1 18.7 40.7 45,669 23.8 16.3 17.8 42.1 \$57,051 Median Housing Value			

Source: 2015 ACS and 2020 D&B Data Due to rounding, totals may not equal 100.0%

(*) The NA category consists of geographies that have not been assigned an income classification.

The Lawton MSA AA is a competitive market area with 13 different financial institutions operating at least one branch in the area. Based on the FDIC Market Share Data as of June 30, 2021, LNB has 25.8 percent of all deposits; the most of all banks operating in the area. The deposits account for 71.4 percent of bank deposits and 5.86 percent of total bank loans. Primary competitors include Arvest Bank, BancFirst, and The City National Bank and Trust Company of Lawton with 15.9 percent, 13.6 percent, and 12.7 percent of deposits in the area, respectively.

In the Lawton MSA AA, the Fort Sill Army Post is the largest employer, providing government jobs. In addition to government and government related jobs, education, health, leisure, and hospitality jobs are also prevalent in the Lawton MSA AA. Other large employers in the area include Goodyear Tire and Rubber Company, Lawton Public Schools, and the Comanche County Memorial Hospital.

The opportunity for residential, commercial, and other loans is very limited around military installations. These loans do not represent the primary credit need to members of the military. Housing subsidies are provided by the military to personnel.

An existing community contact in the AA indicated that the local economy in and around the Lawton area is steady. The contact noted that the primary credit need is financing for small farms and entrepreneurial businesses. In addition, the contact stated that several opportunities exist for local financial institutions to participate in the AA. The contact stated that banks in the area are competitive and meet the credit needs of the area.

OKC PARTIAL MSA AA

Table A – Demographic Information of the Assessment Area							
Assessment Area: Liberty NB OKC MSA 2021							
Demographic Characteristics	#	Low % of #	Moderate % of #	Middle % of #	Upper % of #	NA* % of #	
Geographies (Census Tracts)	78	1.3	16.7	48.7	32.1	1.3	
Population by Geography	358,738	0.3	12.3	54.2	33.1	0.1	
Housing Units by Geography	145,825	0.4	14.1	54.6	30.9	0.0	
Owner-Occupied Units by Geography	91,364	0.2	8.5	56.4	34.9	0.0	
Occupied Rental Units by Geography	40,745	0.5	24.1	50.9	24.4	0.1	
Vacant Units by Geography	13,716	1.4	21.4	54.0	23.2	0.0	
Businesses by Geography	29,330	0.4	13.6	46.9	38.9	0.2	
Farms by Geography	1,211	0.8	6.5	61.9	30.7	0.0	
Family Distribution by Income Level	89,998	18.0	16.3	22.0	43.8	0.0	
Household Distribution by Income Level	132,109	20.7	15.3	18.7	45.4	0.0	
Median Family Income MSA - 36420 Oklahoma City, OK MSA		\$64,058	Median Ho	using Val	ue	\$142,671	
			Median Gro	ss Rent		\$806	
			Families Be Level	elow Pove	erty	8.2%	

Source: 2015 ACS and 2020 D&B Data
Due to rounding, totals may not equal 100.0%

(*) The NA category consists of geographies that have not been assigned an income classification.

Competition in the OKC Partial MSA AA is strong with 34 other financial institutions operating at least one branch in the area. Based on FDIC Market Share Data as of June 30, 2021, LNB holds 3.9 percent of total deposits in the area and is ranked 10th in the AA. The OKC Partial MSA AA accounts for approximately 32.2 percent of bank deposits and 22.4 percent of bank loans.

The primary place of economic activity in the OKC Partial MSA AA is located in Norman, Oklahoma in Cleveland County. Norman is the most southern city in the Oklahoma City metro area. Major employers in this area are the University of Oklahoma, medical facilities, and hospitality jobs. Other town centers in this AA are Blanchard, Chickasha, and Moore. Moore, OK is primarily a suburb of Oklahoma City offering retail lending and a moderate level of commercial lending opportunities. Chickasha is a small town with a moderate amount of retail and commercial lending opportunities. However, this area is dominated by a local bank that is well ingrained in the business community. Blanchard is a growing bedroom community for Oklahoma City offering a source for retail banking services but limited commercial lending.

A community contact was interviewed that provides affordable and low-income housing in the AA. The contact indicated the area's economy is generally stable with active local banks in the community appropriately meeting the credit needs of the AA. The contact noted that the area's primary credit needs remain affordable home mortgage loans.

Scope of Evaluation in Oklahoma

Full-scope areas for this performance evaluation were the Lawton MSA AA and the OKC Partial MSA AA due to the level of lending and share of bank deposits in these AAs. The OK Non-MSA AA was selected as a limited-scope area for this performance evaluation due to the limited level of bank lending and share of deposits in this AA and containing only one moderate income geography and no low-income geographies. The Lawton MSA AA received the most weighting in overall performance ratings as LNB has been established in this AA since its incorporation. The OKC Partial MSA AA received less weighting in performance ratings as LNB is a newer entrant to this market area and is not as well established as other institutions.

As noted in the Institution Description above, there are three low income and ten moderate income geographies in the Lawton MSA AA along with one low income and 13 moderate income geographies in the OKC Partial MSA AA. The primary loan products during the evaluation period for all AAs were home mortgages and small business loans.

CONCLUSIONS WITH RESPECT TO PERFORMANCE TESTS IN OKLAHOMA

LENDING TEST

The bank's performance under the Lending Test in Oklahoma is rated Satisfactory.

Conclusions for Areas Receiving Full-Scope Reviews

Based on full-scope reviews, the bank's lending performance in the state of Oklahoma is reasonable.

Lawton MSA AA

Distribution of Loans by Income Level of the Geography

The bank exhibits reasonable geographic distribution of loans in the Lawton MSA AA.

Home Mortgage Loans

Refer to Table O in the state of Oklahoma section of Appendix D for the facts and data used to evaluate the geographic distribution of the bank's home mortgage loan originations and purchases.

The geographic distribution of home mortgage loans in the Lawton MSA AA reflects good distribution among LMI geographies and is of satisfactory performance. For the evaluation period, the distribution to low-income CTs is near to the percentage of owner-occupied housing units and exceeds the aggregate distribution of loans in the AA. The distribution to moderate income CTs is also near to the percentage of owner-occupied housing units and also exceeds the aggregate distribution of loans in the AA.

Small Loans to Businesses

Refer to Table Q in the state of Oklahoma section of Appendix D for the facts and data used to evaluate the geographic distribution of the bank's originations and purchases of small loans to businesses.

The geographic distribution of small business loans in the Lawton MSA AA reflects good distribution among LMI geographies and is of satisfactory performance. For the evaluation period, the distribution to low-income CTs is near to the percentage of businesses and the aggregate distribution of loans in the AA. The distribution to moderate income CTs is also near to the percentage of businesses and the aggregate distribution of loans in the AA.

Distribution of Loans by Income Level of the Borrower

The bank exhibits a reasonable distribution of loans to individuals of different income levels and businesses and farms of different sizes, given the product lines offered by the bank.

Home Mortgage Loans

Refer to Table P in the state of Oklahoma section of Appendix D for the facts and data used to evaluate the borrower distribution of the bank's home mortgage loan originations and purchases.

The distribution of home mortgage loans in the Lawton MSA AA reflects adequate distribution among LMI borrowers. Home mortgage lending in the Lawton MSA AA reflects adequate penetration among LMI borrowers and meets the standard for satisfactory performance. For the evaluation period, the penetration to low-income borrower was lower than the percentage of low-income families, but the bank's percentage of loans exceeded the aggregate percentage of lending. This indicates that the bank is making more loans to low-income borrowers in the AA than the aggregate level of lending of all banks in the AA, resulting in an overall adequate level of penetration to low-income borrowers in the AA. In the AA, the median gross income for a low-income borrower is \$28,525 while the median home price is \$108,669, 3.8 times the median gross income for a low-income borrower. In addition, the median rent in the AA is \$767, which is 32% of the median gross income for a low-income borrower, resulting in rent burdened borrowers.

Lending penetration to moderate-income borrowers was also lower than the percentage of moderate-income families in the AA and somewhat lower than the aggregate percentage of lending. In the AA, the median gross income for moderate-income borrowers is \$45,640, meaning the median home price in the AA listed above is 2.4 times the median gross income for a moderate-income borrower. The median rent in the AA is 20 percent of the median gross income for a moderate-income borrower.

LNB's home mortgage products are limited to 80 percent LTV for fixed rate loans and 85 percent for variable rate loans. LNB is ranked 18th in the AA for market share of loans at 1.34 percent by number of loans. The majority of home mortgage lenders in the AA with greater market share than LNB are lenders that sell mortgage loans on the secondary market and offer low down payment loans to borrowers.

Small Loans to Businesses

Refer to Table R in the state of Oklahoma section of Appendix D for the facts and data used to evaluate the borrower distribution of the bank's originations and purchases of small loans to businesses.

The distribution of business loans in the Lawton MSA AA reflects reasonable distribution. Lending to small businesses, those with less than \$1 million, in the Lawton MSA AA reflects good penetration. For the evaluation period, the penetration to small businesses was near to the percentage of businesses

identified as having revenues of less than or equal to \$1 million and exceeded the aggregate lending for these businesses.

OKC Partial MSA AA

Distribution of Loans by Income Level of the Geography

The bank exhibits reasonable geographic distribution of loans in the state.

Home Mortgage Loans

Refer to Table O in the state of Oklahoma section of Appendix D for the facts and data used to evaluate the geographic distribution of the bank's home mortgage loan originations and purchases.

The geographic distribution of home mortgage loans in the OKC Partial MSA AA reflects adequate distribution among moderate-income geographies. For the evaluation period, the distribution to low-income CTs is significantly lower than the percentage of owner-occupied housing units in the AA and equal to the level of aggregate lending in the AA. There is only one low-income CT in the AA that contains 0.2 percent of owner-occupied housing units (see Table A – OKC Partial MSA 2021 above). The distribution to moderate-income CTs is somewhat lower than both the percentage of owner-occupied housing units and the aggregate distribution of loans in the AA.

Small Loans to Businesses

Refer to Table Q in the state of Oklahoma section of Appendix D for the facts and data used to evaluate the geographic distribution of the bank's originations and purchases of small loans to businesses.

The geographic distribution of loans to small businesses in the OKC Partial MSA AA reflects adequate distribution to LMI geographies in the AA and meets the standard for satisfactory performance. For the evaluation period, the distribution to low-income CTs exceeds both the percentages of businesses located in the low-income CTs and the aggregate lending level. The distribution to moderate-income CTs is somewhat lower than both the percentage of businesses located in the geography and the aggregate lending level.

Distribution of Loans by Income Level of the Borrower

The bank exhibits a reasonable distribution of loans to individuals of different income levels and businesses and farms of different sizes, given the product lines offered by the bank.

Home Mortgage Loans

Refer to Table P in the state of Oklahoma section of Appendix D for the facts and data used to evaluate the borrower distribution of the bank's home mortgage loan originations and purchases.

The distribution of home mortgage loans in the OKC Partial MSA AA reflects adequate distribution among LMI borrowers. Home mortgage lending in the OKC Partial MSA AA reflects adequate penetration among LMI borrowers and meets the standard for satisfactory performance. For the evaluation period, the penetration to low-income borrowers was lower than the percentage of low-income families, but the bank's percentage exceeded the aggregate percentage of lending. In the OKC MSA AA, the median

income for low-income borrowers is \$32,029 while the median home price in the AA is \$142,671, 4.5 times the median income for low-income borrowers. The median rent in the AA is \$806 or 30 percent of the median income for low-income borrowers.

The penetration to moderate-income borrowers was lower than both the percentage of moderate-income borrowers in the AA and the aggregate percentage of lending.

LNB has 70 home mortgages in total in this AA. Among all home mortgage lenders in the AA, LNB ranks 78th out of 134 lenders with 25 or more loans. Further, this AA includes the entire campus of the University of Oklahoma and the approximately 9,200 students that live in university owned housing on campus^{2,3}. College students do not typically have well-paying jobs, if at all. See explanation of lending products on page 11 of this Evaluation.

Small Loans to Businesses

Refer to Table R in the state of Oklahoma section of Appendix D for the facts and data used to evaluate the borrower distribution of the bank's originations and purchases of small loans to businesses.

The distribution of business loans in the OKC Partial MSA AA reflects good distribution. Lending to small businesses, those with less than \$1 million in gross annual revenue, in the OKC Partial MSA AA reflects reasonable penetration and meets the standard for satisfactory performance. For the evaluation period, the penetration to small businesses was somewhat lower than the percentage of small businesses in the AA and exceeded the aggregate level of lending.

Responses to Complaints

The bank did not have any CRA related complaints in this state during the evaluation period.

Conclusions for Area Receiving a Limited Scope Review

Based on a limited-scope review, the bank's performance under the Lending Test in the Oklahoma Non-MSA AA is consistent with the bank's overall performance under the Lending Test in the full scope areas.

COMMUNITY DEVELOPMENT TEST

The bank's performance under the Community Development Test in the state of Oklahoma is rated Satisfactory.

Conclusions for Area Receiving Full-Scope Reviews

Based on full-scope reviews, the bank exhibits adequate responsiveness to CD needs in the state through CD loans, qualified investments, and CD services, as appropriate, considering the bank's capacity and the need and availability of such opportunities for community development in the bank's AAs.

Number and Amount of Community Development Loans

The bank' level of CD lending demonstrates adequate responsiveness, considering the banks capacity and the need and availability of such opportunities for CD lending in the bank's AAs.

12

Lawton MSA AA

During the evaluation period, the bank originated or renewed 12 CD loans totaling \$3.5 million in the Lawton MSA AA. These loans include eight loans totaling \$2.1 million for economic development, two loans totaling \$1.2 million for community service, one loan totaling \$118 thousand for affordable housing, and one loan totaling \$65 thousand to revitalize and stabilize a designated area within the AA.

While not included in the table above, LNB was very active in the SBA Paycheck Protection Program (PPP) within the AA to help sustain operations of local businesses and allow them to maintain employment of their workforce during the COVID-19 crisis. LNB's participation resulted in the origination of 142 PPP loans totaling \$14.6 million that stabilized the economy by helping to maintain LMI jobs in the AA.

OKC Partial MSA AA

During the evaluation period, the bank originated or renewed 15 CD loans totaling \$17.5 million in the OKC Partial MSA AA. These loans include 11 loans totaling \$16.7 million for economic development, three loans totaling \$644 thousand to revitalize and stabilize a designated area, and one loan totaling \$100 thousand for community service within the AA.

LNB was very active in the SBA Paycheck Protection Program (PPP) within the AA to help sustain operations of local businesses and allow them to maintain employment of their workforce during the COVID-19 crisis. LNB's participation resulted in the origination of 92 PPP loans totaling \$9.7 million that stabilized the economy by helping to maintain LMI jobs in the AA.

Non MSA AA

During the evaluation period, the bank originated or renewed 10 CD loans totaling \$12.8 million in the Non MSA AA. These loans include four loans totaling \$6.0 million for economic development, three loans totaling \$2.2 million to revitalize and stabilize a designated area, two loans totaling \$4.4 million to support LMI students and elderly LMI patients, and one loan totaling \$193 thousand for affordable housing within the AA.

LNB was very active in the SBA Paycheck Protection Program (PPP) within the AA to help sustain operations of local businesses and allow them to maintain employment of their workforce during the COVID-19 crisis. LNB's participation resulted in the origination of 46 PPP loans totaling \$6.8 million that stabilized the economy by helping to maintain LMI jobs in the AA.

Number and Amount of Qualified Investments

LNB's level of CD investments reflects adequate responsiveness to the needs of the bank's AAs.

Lawton MSA AA

The level of qualified investments and donations, totaling \$588 thousand during the evaluation period, reflects adequate responsiveness to the CD needs in the Lawton MSA AA. Included in the total, the bank made 23 qualified donations totaling \$38 thousand. These donations and contributions were to local schools and non-profit organizations that provide social services, including youth programs, scholarship services and funds, and food assistance programs that target LMI individuals.

In 2021, LNB purchased a school bond totaling \$550 thousand within the Lawton MSA AA. The proceeds from this bond were used to repair and remodel Geronimo Elementary School and acquire transportation equipment. According to the Oklahoma State Department of Education, 67 percent of this school's students were low income.

OKC Partial MSA AA

The level of qualified investments and donations, totaling \$2.1 million during the evaluation period, reflects adequate responsiveness to the CD needs in the OKC Partial MSA AA. Included in the total, the bank made 29 qualified donations totaling \$16 thousand. These donations and contributions were to local Chambers of Commerce, churches, and non-profit organizations that provide social services, including youth programs, food assistance, and economic development services that target LMI individuals.

During the evaluation period, LNB purchased nine school bonds totaling \$2.1 million within the OKC Partial MSA AA. The proceeds from the bonds were primarily used to fund improvements to schools with over 50 percent enrollment of LMI students.

Non MSA AA

The level of qualified investments and donations, totaling \$1.3 million during the evaluation period, reflects adequate responsiveness to the CD needs in the Non MSA AA. Included in the total, the bank made 11 qualified donations totaling \$6 thousand. These donations and contributions were to local Chambers of Commerce and non-profit organizations that provided food assistance and economic development services that target LMI individuals.

During the evaluation period, LNB purchased three school bonds totaling \$1.3 million within the Non MSA AA. The proceeds from the bonds were primarily used to fund improvements to schools with over 50 percent enrollment of LMI students.

Extent to Which the Bank Provides Community Development Services

LNB's level of CD services reflects adequate responsiveness to the needs of the bank's AAs.

Lawton MSA AA

The level of qualified CD services is adequate in the full-scope Lawton MSA AA. Bank officers serve in leadership positions in organizations that provide education opportunities to LMI families and that provide technical expertise and financial assistance to these organizations. The qualifying CD services include the following:

• Great Plains Technology Center Foundation

A bank officer is a board member of this non-profit organization. The foundation provides financial assistance to high school students based on financial need. A majority of the students in the area are from LMI families.

• Lawton Public School Foundation/Bond Oversight Committee

Bank officers serve on the board of directors of this non-profit organization, with one serving as Treasurer. This foundation provides support to the schools and teachers by funding programs and providing supplies that they would not otherwise get through the school system. A majority of the

students are from LMI families. One of the officers also serves as Chairman of the Lawton Public Schools Bond Oversight Committee. This committee oversees the issued school bonds and ensures that the funds are dispersed as approved to the schools.

OKC Partial MSA AA

The level of qualified CD services is adequate in the full-scope OKC Partial MSA AA. Bank officers serve in leadership positions in organizations involved in economic and small business development activities. Bank officers serve in leadership positions in organizations that provide community services to LMI families and that provide technical expertise and financial assistance to these organizations. The qualifying CD services include the following:

• Chambers of Commerce and Economic Development Organizations

Bank officers are active in taking leadership positions with the Chickasha Chamber of Commerce, Blanchard Chamber of Commerce, and the Chickasha Economic Development Council. Bank officers have served or are currently serving as board members of these organizations, with one officer serving as President of the Blanchard Chamber of Commerce. Bank officers provide technical expertise through involvement with planning, budgeting, and financing, among other activities.

Chickasha Public Schools

A bank officer served as board member on the Chickasha School Board. The officer provided their financial and business expertise on the decisions of the school board. A majority of the students in the Chickasha schools are from LMI families.

Grady Memorial Hospital Foundation

A bank officer serves on the board of directors of this non-profit organization. The foundation supports the medical services and programs of Grady Memorial Hospital and provides cost effective health care services to its community. Grady County Memorial Hospital accepts patients on Medicaid and provides health care services to LMI families.

• Chickasha Lions Club

A bank officer serves as Secretary/Treasurer for the Lions Club. This organization helps meet community needs through volunteer activities and are dedicated to raising funds to sponsor assorted programs that serve to improve the lives of LMI children and the community at large. The services they are involved in include providing eye exams and glasses for LMI individuals and making annual donations to the Regional Food Bank of Oklahoma for the Grady County Food for Kids Backpack program.

Non MSA AA

The level of qualified CD services is adequate in the limited-scope Non MSA AA. Bank officers serve in leadership positions in organizations involved in economic and small business development activities and an organization that provides community services to LMI families. These officers provide technical expertise and financial assistance to these organizations. The qualifying CD services include the following:

• Chambers of Commerce and Economic Development Organizations

Bank officers are active in taking leadership positions with the Apache Chamber of Commerce and the Duncan Chamber of Commerce. Bank officers have served or are currently serving as board members of these organizations, with one officer serving as President of the Apache Chamber of Commerce. Bank officers provide technical expertise through involvement with planning, budgeting, and financing, among other activities.

• Gabriel's House

A bank officer serves on the board of Gabriel's House, a community service-oriented organization that provides an after-school program for LMI students. The officer provides technical expertise through involvement with planning, budgeting, and financing, among other activities.

Appendix A: Scope of Examination

The following table identifies the time period covered in this evaluation, affiliate activities that were reviewed, and loan products considered. The table also reflects the MSA(s) and non-MSA(s) that received comprehensive examination review, designated by the term "full-scope," and those that received a less comprehensive review, designated by the term "limited-scope".

Time Period Reviewed:	January 1, 2019, to December 31, 2021					
Bank Products Reviewed:	Home mortgage, small business					
	Community development loan	s, qualified investments, community development				
	services					
Affiliate(s)	Affiliate Relationship Products Reviewed					
N/A						
List of Assessment Areas and Type o	f Examination					
Rating and Assessment Areas	Type of Exam Other Information					
Oklahoma						
Lawton MSA AA	Full-scope	AA consists of all census tracts in Comanche and				
Lawton WISA AA	run-scope	Cotton Counties				
OKC Partial MSA AA	Full scope	AA consists of all census tracts in Cleveland,				
OKC I aitiai IVISA AA	Full-scope	Grady, and McClain Counties				
Oklahoma Non-MSA AA	Limited scane	AA consists of all census tracts in Caddo and				
Oktanoma ivon-ivisa aa	Limited-scope	Stephens Counties				

Appendix B: Summary of MMSA and State Ratings

RATINGS - Liberty National Bank							
Lending Test CD Test Overall Bank/State/ Overall Bank: Rating* Rating Multistate Rating							
Liberty National Bank	Satisfactory	Satisfactory	Satisfactory				
State:							
Oklahoma	Satisfactory	Satisfactory	Satisfactory				

^(*) The Lending Test and Community Development Test carry equal weight in the overall rating.

Appendix C: Definitions and Common Abbreviations

The following terms and abbreviations are used in this performance evaluation, including the CRA tables. The definitions are intended to provide the reader with a general understanding of the terms, not a strict legal definition.

Affiliate: Any company that controls, is controlled by, or is under common control with another company. A company is under common control with another company if the same company directly or indirectly controls both companies. For example, a bank subsidiary is controlled by the bank and is, therefore, an affiliate.

Aggregate Lending (Aggt.): The number of loans originated and purchased by all reporting lenders (HMDA or CRA) in specified income categories as a percentage of the aggregate number of loans originated and purchased by all reporting lenders in the state/assessment area.

Census Tract (CT): A small, relatively permanent statistical subdivision of a county delineated by a local committee of census data users for the purpose of presenting data. Census tracts nest within counties, and their boundaries normally follow visible features, but may follow legal geography boundaries and other non-visible features in some instances. Census tracts ideally contain about 4,000 people and 1,600 housing units.

Combined Statistical Area (CSA): A geographic entity consisting of two or more adjacent Core Based Statistical Areas with employment interchange measures of at least 15. An employment interchange measure is a measure of ties between two adjacent entities. The employment interchange measure is the sum of the percentage of workers living in the smaller entity who work in the larger entity and the percentage of employment in the smaller entity that is accounted for by workers who reside in the larger entity.

Community Development (CD): Affordable housing (including multifamily rental housing) for low- or moderate-income individuals; community services targeted to low- or moderate-income individuals; activities that promote economic development by financing businesses or farms that meet Small Business Administration Development Company or Small Business Investment Company programs size eligibility standards or have gross annual revenues of \$1 million or less; or activities that revitalize or stabilize low-or moderate-income geographies, distressed or underserved nonmetropolitan middle-income geographies, or designated disaster areas.

Community Reinvestment Act (CRA): The statute that requires the OCC to evaluate a bank's record of meeting the credit needs of its entire community, including LMI areas, consistent with the safe and sound operation of the bank, and to take this record into account when evaluating certain corporate applications filed by the bank.

Consumer Loan(s): A loan(s) to one or more individuals for household, family, or other personal expenditures. A consumer loan does not include a home mortgage, small business, or small farm loan. This definition includes the following categories: motor vehicle loans, credit card loans, other secured consumer loans, and other unsecured consumer loans.

Family: Includes a householder and one or more other persons living in the same household who are related to the householder by birth, marriage, or adoption. The number of family households always equals the number of families; however, a family household may also include non-relatives living with the family. Families are classified by type as either a married-couple family or other family, which is further classified into 'male householder' (a family with a male householder' and no wife present) or 'female householder' (a family with a female householder and no husband present).

Full-Scope Review: Performance under the Lending, Investment, and Service Tests is analyzed considering performance context, quantitative factors (e.g., geographic distribution, borrower distribution, and total number and dollar amount of investments), and qualitative factors (e.g., innovativeness, complexity, and responsiveness).

Geography: A census tract delineated by the United States Bureau of the Census in the most recent decennial census.

Home Mortgage Disclosure Act (HMDA): The statute that requires certain mortgage lenders that conduct business or have banking offices in a metropolitan statistical area to file annual summary reports of their mortgage lending activity. The reports include such data as the race, gender, and the income of applicants, the amount of loan requested, the disposition of the application (e.g., approved, denied, and withdrawn), the lien status of the collateral, any requests for preapproval, and loans for manufactured housing.

Home Mortgage Loans: A closed-end mortgage loan or an open-end line of credit as these terms are defined under 12 CFR 1003.2, and that is not an excluded transaction under 12 CFR 1003.3(c)(1) through (c)(10) and (c)(13).

Household: Includes all persons occupying a housing unit. Persons not living in households are classified as living in group quarters. In 100 percent tabulations, the count of households always equals the count of occupied housing units.

Limited-Scope Review: Performance under the Lending, Investment, and Service Tests is analyzed using only quantitative factors (e.g., geographic distribution, borrower distribution, total number and dollar amount of investments, and branch distribution).

Low-Income Individual: Individual income that is less than 50 percent of the area median income.

Low Income Geography: A census tract with a median family income that is less than 50 percent.

Market Share: The number of loans originated and purchased by the institution as a percentage of the aggregate number of loans originated and purchased by all reporting lenders in the state/assessment area.

Median Family Income (MFI): The median income determined by the U.S. Census Bureau every five years and used to determine the income level category of geographies. The median is the point at which half of the families have income above, and half below, a range of incomes. Also, the median income determined by the Federal Financial Institutions Examination Council (FFIEC) annually that is used to determine the income level category of individuals. For any given area, the median is the point at which half of the families have income above, and half below, a range of incomes.

Metropolitan Division: As defined by Office of Management and Budget, a county or group of counties within a Core Based Statistical Area that contains an urbanized population of at least 2.5 million. A Metropolitan Division consists of one or more main/secondary counties that represent an employment center or centers, plus adjacent counties associated with the main/secondary county or counties through commuting ties.

Metropolitan Statistical Area: An area, defined by the Office of Management and Budget, as a core based statistical area associated with at least one urbanized area that has a population of at least 50,000. The Metropolitan Statistical Area comprises the central county or counties containing the core, plus adjacent outlying counties having a high degree of social and economic integration with the central county or counties as measured through commuting.

Middle-Income: Individual income that is at least 80 percent and less than 120 percent of the area median income, or a median family income that is at least 80 percent and less than 120 percent, in the case of a geography.

Moderate-Income: Individual income that is at least 50 percent and less than 80 percent of the area median income, or a median family income that is at least 50 percent and less than 80 percent, in the case of a geography.

Multifamily: Refers to a residential structure that contains five or more units.

Owner-Occupied Units: Includes units occupied by the owner or co-owner, even if the unit has not been fully paid for or is mortgaged.

Qualified Investment: A qualified investment is defined as any lawful investment, deposit, membership share, or grant that has as its primary purpose community development.

Rating Area: A rated area is a state or multi-state metropolitan statistical area. For an institution with domestic branches in only one state, the institution's CRA rating would be the state rating. If an institution maintains domestic branches in more than one state, the institution will receive a rating for each state in which those branches are located. If an institution maintains domestic branches in two or more states within a multi-state metropolitan statistical area, the institution will receive a rating for the multi-state metropolitan statistical area.

Small Loan(s) to Business(es): A loan included in 'loans to small businesses' as defined in the Consolidated Report of Condition and Income (Call Report) instructions. These loans have original amounts of \$1 million or less and typically are either secured by nonfarm or nonresidential real estate or are classified as commercial and industrial loans.

Small Loan(s) to Farm(s): A loan included in 'loans to small farms' as defined in the instructions for preparation of the Consolidated Report of Condition and Income (Call Report). These loans have original amounts of \$500,000 or less and are either secured by farmland or are classified as loans to finance agricultural production and other loans to farmers.

Tier 1 Capital: The total of common shareholders' equity, perpetual preferred shareholders' equity with non-cumulative dividends, retained earnings and minority interests in the equity accounts of consolidated subsidiaries.

Charter: 23516

Upper-Income: Individual income that is at least 120 percent of the area median income, or a median family income that is at least 120 percent, in the case of a geography.

Appendix D: Tables of Performance Data

Content of Standardized Tables

A separate set of tables is provided for each state. All multistate metropolitan statistical areas, if applicable, are presented in one set of tables. References to the "bank" include activities of any affiliates that the bank provided for consideration (refer to appendix A: Scope of the Examination). For purposes of reviewing the Lending Test tables, the following are applicable: (1) purchased are treated as originations; and (2) "aggregate" is the percentage of the aggregate number of reportable loans originated and purchased by all HMDA or CRA-reporting lenders in the MMSA/assessment area. Deposit data are compiled by the FDIC and are available as of June 30th of each year. Tables without data are not included in this PE.

The following is a listing and brief description of the tables included in each set:

- **Table O.** Assessment Area Distribution of Home Mortgage Loans by Income Category of the Geography Compares the percentage distribution of the number of loans originated and purchased by the bank in low-, moderate-, middle-, and upper-income geographies to the percentage distribution of owner-occupied housing units throughout those geographies. The table also presents aggregate peer data for the years the data is available.
- **Table P.** Assessment Area Distribution of Home Mortgage Loans by Income Category of the Borrower Compares the percentage distribution of the number of loans originated and purchased by the bank to low-, moderate-, middle-, and upper-income borrowers to the percentage distribution of families by income level in each MMSA/assessment area. The table also presents aggregate peer data for the years the data is available.
- Assessment Area Distribution of Loans to Small Businesses by Income Category of the Geography The percentage distribution of the number of small loans (less than or equal to \$1 million) to businesses that were originated and purchased by the bank in low-, moderate-, middle-, and upper-income geographies compared to the percentage distribution of businesses (regardless of revenue size) in those geographies. Because arrogate small business data are not available for geographic areas smaller than counties, it may be necessary to compare bank loan data to aggregate data from geographic areas larger than the bank's assessment area.
- Assessment Area Distribution of Loans to Small Businesses by Gross Annual Revenue Compares the percentage distribution of the number of small loans (loans less than or equal to \$1 million) originated and purchased by the bank to businesses with revenues of \$1 million or less to: 1) the percentage distribution of businesses with revenues of greater than \$1 million; and 2) the percentage distribution of businesses for which revenues are not available. The table also presents aggregate peer small business data for the years the data is available.
- Table S. Assessment Area Distribution of Loans to Farms by Income Category of the Geography
 The percentage distribution of the number of small loans (less than or equal to \$500,000)
 to farms originated and purchased by the bank in low-, moderate-, middle-, and upper-income
 geographies compared to the percentage distribution of farms (regardless of revenue size)
 throughout those geographies. The table also presents aggregate peer data for the years the

data is available. Because aggregate small farm data are not available for geographic areas smaller than counties, it may be necessary to use geographic areas larger than the bank's assessment area.

- **Table T.** Assessment Area Distribution of Loans to Farms by Gross Annual Revenues Compares the percentage distribution of the number of small loans (loans less than or equal to \$500 thousand) originated and purchased by the bank to farms with revenues of \$1 million or less to: 1) the percentage distribution of farms with revenues of greater than \$1 million; and, 2) the percentage distribution of farms for which revenues are not available. The table also presents aggregate peer small farm data for the years the data is available.
- **Table U.** Assessment Area Distribution of Consumer Loans by Income Category of the Geography Compares the percentage distribution of the number of loans originated and purchased by the bank in low-, moderate-, middle-, and upper-income geographies to the percentage distribution of households in those geographies.
- **Table V.** Assessment Area Distribution of Consumer Loans by Income Category of the Borrower Compares the percentage distribution of the number of loans originated and purchased by the bank to low-, moderate-, middle-, and upper-income borrowers to the percentage distribution of households by income level in each MMSA/assessment area.

Table O: Assessment Area Distribution of Home Mortgage Loans by Income Category of the Geography

2019-21

	Tota	al Home N	Iortgage	Loans	Low-I	ncome '	Tracts	Moderat	te-Incon	ne Tracts	Middle	-Income	e Tracts	Upper-	Income	Tracts	Not Avail	able-Inc	ome Tracts
Assessment Area:	#	\$		Overall Market	% of Owner- Occupied Housing Units	% Bank Loans	Aggregate	% of Owner- Occupied Housing Units		Aggregate	% of Owner- Occupied Housing Units		Aggregate	% of Owner- Occupied Housing Units	% Bank Loans	Aggregate	% of Owner- Occupied Housing Units	% Bank Loans	Aggregate
Lawton MSA	195	29,772	49.0	4,417	3.9	3.1	1.2	15.6	14.9	11.8	43.2	32.8	41.0	37.2	49.2	46.0	0.0	0.0	0.0
Oklahoma Non-MSA	55	5,808	13.8	1,724	0.0	0.0	0.0	3.1	0.0	1.6	71.2	85.5	71.2	25.7	14.5	27.3	0.0	0.0	0.0
OKC Partial MSA	148	40,357	37.2	18,647	0.2	0.0	0.0	8.5	4.7	7.5	56.4	53.4	47.6	34.9	41.9	44.9	0.0	0.0	0.0
Total	398	75,937	100.0	24,788	0.9	1.5	0.2	9.1	9.0	7.9	56.1	47.7	48.0	34.0	41.7	43.8	0.0	0.0	0.0

Source: 2015 ACS; 01/01/2019 - 12/31/2021 Bank Data, 2021 HMDA Aggregate Data, "--" data not available.

Due to rounding, totals may not equal 100.0%

Table P: Assessment Area Distribution of Home Mortgage Loans by Income Category of the Borrower

2019-21

	Tota	al Home N	Mortgag	e Loans	Low-In	come Bo	orrowers	Moderate	e-Income	Borrowers	Middle-I	ncome I	Borrowers	Upper-I	ncome B	Sorrowers	Not	Availabl Borrow	e-Income vers
Assessment Area:	#	\$	% of Total	Overall Market	% Families	% Bank Loans	Aggregate												
Lawton MSA	195	29,772	49.0	4,417	22.6	5.6	3.8	18.1	6.7	12.3	18.7	14.9	18.9	40.7	49.2	28.2	0.0	23.6	36.7
Oklahoma Non-MSA	55	5,808	13.8	1,724	20.3	-	5.1	16.6	9.1	14.2	19.6	7.3	18.7	43.4	34.5	36.3	0.0	49.1	25.6
OKC Partial MSA	148	40,357	37.2	18,647	18.0	4.7	4.1	16.3	6.1	14.6	22.0	7.4	19.4	43.8	27.0	33.3	0.0	54.7	28.6
Total	398	75,937	100.0	24,788	19.3	4.5	4.2	16.7	6.8	14.1	21.0	11.1	19.2	43.1	38.9	32.6	0.0	38.7	29.8

Source: 2015 ACS; 01/01/2019 - 12/31/2021 Bank Data, 2021 HMDA Aggregate Data, "--" data not available. Due to rounding, totals may not equal 100.0%

Table Q: Assessment Area Distribution of Loans to Small Businesses by Income Category of the Geography

2019-21

Total	Γotal Loans to Small Businesses			Low-Income Tracts			Moderate-Income Tracts			Middle-Income Tracts			Upper-Income Tracts			Not Available-Income Tracts		
#	\$	% of Total			% Bank Loans	Aggregate		% Bank Loans	Aggregate	% Businesses	% Bank Loans	Aggregate	% Businesses	% Bank Loans	Aggregate	% Businesses	% Bank Loans	Aggregate
244	46,723	100.0	1,925	4.9	4.1	4.3	31.8	30.7	35.9	35.2	19.7	30.3	27.9	45.5	29.5	0.2	0.0	0.0
84	18,188	68.3	1,201	0.0	0.0	0.0	5.1	3.6	6.2	72.8	45.2	65.3	22.1	51.2	28.5	0.0	0.0	0.0
235	99,966	61.5	7,173	0.4	0.8	0.3	13.6	7.2	11.7	46.9	57.0	45.2	38.9	34.0	42.8	0.2	0.0	0.0
563	164,877	75.2	10,299	1.1	3.6	1.0	15.9	15.8	15.6	47.7	39.1	44.7	35.1	41.5	38.7	0.2	0.0	0.0
	# 244 84 235	# \$ 244 46,723 84 18,188 235 99,966	# \$ % of Total 244 46,723 100.0 84 18,188 68.3	# S Total Market 244 46,723 100.0 1,925 84 18,188 68.3 1,201 235 99,966 61.5 7,173	# \$ \begin{align*} \b	# \$ \begin{array}{c c c c c c c c c c c c c c c c c c c	# \$ \begin{array}{c c c c c c c c c c c c c c c c c c c	# \$ \begin{array}{c c c c c c c c c c c c c c c c c c c	# S % of Total Market Businesses	# \$ \begin{array}{c c c c c c c c c c c c c c c c c c c	# \$ \begin{array}{ c c c c c c c c c c c c c c c c c c c	# \$ \begin{array}{ c c c c c c c c c c c c c c c c c c c	# \$ \begin{array}{ c c c c c c c c c c c c c c c c c c c	# \$ \begin{array}{ c c c c c c c c c c c c c c c c c c c	# \$ \bigcup_{\chicksymbol{off}} \bigcup_{\chicksymbol{off}	# \$ \begin{array}{ c c c c c c c c c c c c c c c c c c c	# \$ \begin{array}{ c c c c c c c c c c c c c c c c c c c	# \$ \begin{array}{ c c c c c c c c c c c c c c c c c c c

Source: 2021 D&B Data; 01/01/2019 - 12/31/2021 Bank Data; 2020 CRA Aggregate Data, "--" data not available.

Due to rounding, totals may not equal 100.0%

Table R: Assessment Area Distribution of Loans to Small Businesses by Gross Annual Revenues

2019-21

	To	Total Loans to Small Businesses				Businesses with Revenues <= 1MM			h Revenues >	Businesses with Revenues Not Available		
Assessment Area:	#	\$	% of Total	Overall Market	% Businesses	% Bank Loans	Aggregate	% Businesses	% Bank Loans	% Businesses	% Bank Loans	
Lawton MSA	244	46,723	100.0	1,925	82.4	70.1	33.0	3.7	17.6	13.9	12.3	
Oklahoma Non-MSA	84	18,188	68.3	1,201	82.6	39.3	37.1	4.7	54.8	12.7	6.0	
OKC Partial MSA	235	99,966	61.5	7,173	89.5	54.5	29.1	2.9	32.3	7.6	13.2	
Total	563	164,877	75.2	10,299	87.5	54.6	30.8	3.3	34.9	9.2	10.5	

Source: 2020 D&B Data; 01/01/2019 - 12/31/2021 Bank Data; 2020 CRA Aggregate Data, "--" data not available.

Due to rounding, totals may not equal 100.0%

Liberty National Bank

OKLAHOMA

List of Branches - Lawton MSA - 30020

County:	Comanche			
<u>Type</u>	Address:	<u>City</u>	Census Tract	CT Income
FS Branch	629 SW C Ave	Lawton	25.00	Moderate
FS Branch	4005 W Gore Blvd	Lawton	5.04	Middle
ATM	4401 NW Cache Rd	Lawton	3.00	Middle
ATM	2 SE 45th St	Lawton	20.04	Middle
ATM	920 SW Sheridan Rd	Lawton	15.00	Low
ATM	3401 NW Gore Blvd	Lawton	6.00	Upper
ATM	3401 SW 11th St	Lawton	19.02	Moderate
ATM	315 SW 5th St	Lawton	25.00	Moderate
ATM	617 SW C Ave	Lawton	25.00	Moderate
ATM	4500 SW Lee Blvd	Lawton	5.05	Middle
ATM	2308 E Gore Blvd	Lawton	20.01	Upper
FS Branch	23975 St Hwy 49	Lawton	22.02	Upper
FS Branch	8232 St Hwy 17	Elgin	21.01	Middle
ATM	102 ST Hwy 277	Fletcher	21.02	Middle
	List of Brar	nches - OKC MSA -	36420	
County:	Cleveland			
<u>Type</u>	Address:	<u>City</u>	Census Tract	CT Income
FS Branch	13300 S Pennsylvania Ave	OKC	2016.07	Upper
ATM				
County:	Grady			
<u>Type</u>	Address:	<u>City</u>	Census Tract	CT Income
FS Branch	1924 S 4th St	Chickasha	10.00	Moderate
ATM	714 E Choctaw Ave	Chickasha	10.00	Moderate
ATM	3501 S 4th St	Chickasha	5.02	Middle
ATM	326 W Choctaw Ave	Chickasha	10.00	Moderate
County:	McClain			
<u>Type</u>	Address:	<u>City</u>	Census Tract	CT Income
FS Branch	1525 N Council Rd	Blanchard	4001.04	Middle
	List of B	ranches - Non MS	SA -	
	LIST OF B	ranches - Non IVIS		
County:	Caddo	ranches - Non Wis	··	
County:		<u>City</u>	Census Tract	CT Income

TEXAS

List of Branches - Dallas-Plano-Irving MSA - 19124

County: Collin

TypeAddress:CityCensus TractCT IncomeFS Branch5550 Granite Pkwy, Ste 155Plano316.57Middle

^{# -} All ATMs are non-deposit taking.

^{*}Designated Distressed or Underserved Nonmetropolitan Middle-Income Census Tract

Branches - Hours of Operations

Location/Branch		Lo	bby Hours	C1		Drive T	Through Ho	
			Open	Close			Open	Close
Apache								
1112 S Coblake	Mon	Fri.	8:00 AM	5:00 PM	Mon.	- Fri.	7:30 AM	6:00 PM
Apache, OK						Sat.	9:00 AM	12:00 PM
Blanchard								
1525 N Council	Mon	Fri.	8:00 AM	5:00 PM	Mon.	- Fri.	7:30 AM	6:00 PM
Blanchard, OK						Sat.	9:00 AM	12:00 PM
Chickasha								
1924 S 4th St	Mon	Fri.	8:00 AM	5:00 PM	Mon.	- Fri.	7:30 AM	6:00 PM
Chickasha, OK						Sat.	9:00 AM	1:00 PM
Elgin								
8232 St Hwy 17	Mon	Fri.	8:00 AM	5:00 PM	Mon.	- Fri.	7:00 AM	6:00 PM
Elgin, OK						Sat.	9:00 AM	12:00 PM
Lawton								
629 SW C Ave	Mon	Fri.	8:00 AM	5:00 PM	Mon.	- Fri.	7:30 AM	6:00 PM
Lawton, OK	wion.	111.	0.0071141	3.001111	Wion.	Sat.	9:00 AM	12:00 PM
Euwton, OIL						Sut.).00 IIII	12.001111
4005 W Gore Blvd	Mon	Fri.	8:00 AM	5:00 PM	Mon.	- Fri.	7:30 AM	6:00 PM
Lawton, OK						Sat.	9:00 AM	12:00 PM
Medicine Park								
23975 St Hwy 49	Mon	Fri.	8:00 AM	5:00 PM	Mon.	- Fri.	8:00 AM	6:00 PM
Lawton, OK						Sat.	9:00 AM	12:00 PM
Oklahoma City								
13300 S Pennsylvania Ave	Mon	Fri.	8:00 AM	5:00 PM	Mon.	- Fri.	7:30 AM	6:00 PM
Oklahoma City, OK						Sat.	9:00 AM	12:00 PM
Frisco								
5550 Granite Pkwy, Ste 155 Plano, TX	Mon	Fri.	8:00 AM	5:00 PM	No Dri	ve Thru		

LIBERTY NATIONAL BANK BRANCHES OPENED OR CLOSED

T) 1	α_1 .	1 . ^	
Rranch	Libernos	loct /	VAOTE:
Dianch	Closings	s iast z	veais.

None

Branch Openings last 2 years:

Frisco Branch 5550 Granite Parkway, Suite 155 Plano, TX 75024

Opened September 2022.

CREDIT SERVICES OFFERED

The following types of credit are examples of the various credit opportunities available at Liberty National Bank:

Real Estate Loans

- (1) Interim Real Estate Loans, to construct
 - a.) single family (1-4) residential
- (2) Permanent Financing Consumer Real Estate Loans
- (3) Commercial Real Estate Loans including,
 - a.) multi-family residential, including apartments, townhouses, condominiums, ect.
 - b.) office buildings, churches, warehouses, shopping centers, motels and restaurants

Consumer Loans

- 1.) Automobile and truck loans
- 2.) Recreational vehicle loans
- 3.) Boat loans
- 4.) Mobile Home loans
- 5.) Motorcycle loans
- 6.) Vacation loans
- 7.) Debt Consolidation loans
- 8.) Tax loans
- 9.) Secured/Unsecured personal loans
- 10.) Home Equity Lines of Credit

Commercial Credit

- 1.) Seasonal loan for the production and distribution of agricultural products
- 2.) Farm loans
- 3.) Livestock loans
- 4.) Small Business loans
- 5.) Municipal loans
- 6.) RE-HAB loans
- 7.) Construction loans
- 8.) Permanent loans

TYPE OF CREDIT EXTENDED

Liberty National Bank's credit and lending services are as follows:

- A. Commercial loans are made to commercial enterprises and individuals for business purposes, including but not limited to real estate construction and development, working capital, intermediate term credit to commercial enterprises and community development. Commercial loans are granted to small and large businesses and business individuals.
- B. Consumer loans are made to individuals for the financing of consumer goods, including but not limited to automobiles, home purchases, home improvement, home construction, interim loans on construction, farm and ranch operations, recreation, FFA and 4-H projects, and other personal purpose loans.
- C. Agricultural loans are made to farmers and ranchers for the purpose of acquiring and financing fixed assets and furnishing working capital. These include but are not limited to the financing of land and buildings, equipment, livestock, feed, crops, and other operation expenses.
- D. Approved for government guaranteed and subsidized loans are made to businesses and agricultural borrowers who need and qualify for such financing.
- E. Any such credit extended shall be consistent with the loan policies and the safe and sound operations.

DEPOSIT SERVICES

Kasasa Deposit Accounts

Elite Checking

Classic Club Checking

Savings Accounts

Money Market Accounts

Certificate of Deposit Accounts

Individual Retirement Accounts

Small Business Checking

Business NOW Accounts

Commercial Checking Accounts

IOLTA Accounts

Business Online & Mobile Banking

Retail Online & Mobile Banking

Retail Online Account Opening

ATM/Debit Card Services

ACH Origination

Check Printing

Credit Card

Debit Card Management (Valet/Hub)

Foreign Currency Exchange

Merchant Deposit Capture

Mobile Deposit Capture

Night Drop Services

Notifi Alerts

Official Checks

Overdraft Protection

Paper & e-Statements and Notices

Prepaid & Reloadable Gift Cards

Safety Deposit Boxes

Stop Payments

Touch-tone Teller

Transfer Now

uChoose Debit Card Rewards

Wallet Pay

Zelle



Schedule of Service Fees

NSF Item Fee (per item)\$25.00	Safe Deposit Boxes (Annual fee)
	Safe Deposit Size 3 x 5\$20.00
Overdraft Fee	Safe Deposit Size 4 x 5\$25.00
Consumer	Safe Deposit Size 5 x 5\$30.00
Any account in an overdrawn condition for 5 consecutive business	Safe Deposit Size 3 x 10\$40.00
days will be assessed a \$25.00 fee and a continuous overdraft fee	Safe Deposit Size 4 x 10\$45.00
on each subsequent fifth business day the account remains	Safe Deposit Size 5 x 10\$50.00
overdrawn.	Safe Deposit Size 10 x 10\$75.00
Daily Overdraft Fee	Safe Deposit Size 16 x 10\$100.00
Commercial	Lost key Charge\$10.00
Overdraft between \$0.00 and \$2,500\$6.00	Drilling Safe Deposit BoxAt cost + 10%
Overdraft between \$2,501 and \$10,000\$8.00	Replacement lock
Overdraft between \$10,001 or greater\$10.00	Tropidoonion look
There is no limit to the number of per item Overdraft/NSF Fees	Unclaimed Property Fee\$25.00
that can be charged on an individual item or to the frequency with	Oncialined Property ree
which per item Overdraft/NSF Fees can be charged.	
	Research / Reconciliation (per hour)\$25.00
Stop Payment Order Fee\$25.00	(minimum one hour)
	O
AOU D	Garnishments and Levies\$25.00
ACH Revoke Authorization\$25.00	
ATM / Debit Card Fee	Wire Transfers
	Domestic Incoming wire fee\$10.00
First CardFree	Domestic Outgoing wire fee\$15.00
Replacement Card Fee\$5.00	International Incoming wire fee\$20.00
Foreign ATM Charge\$2.00	International Outgoing wire fee\$35.00
Deturned Check Charge	(additional charges may apply)
Returned Check Charge\$7.50	(
All returned items will be processed twice unless otherwise requested by the customer.	Foreign Currency ExchangeAt cost
Dormant/Inactive Charge (monthly fee)\$5.00 If balance is below \$100.00	Outgoing/Incoming Collection Items\$5.00
	Notary ServicesFree
Paper Statement Fee	•
Statement of account activity\$2.95	Check Printing
Returned Mail Statement Fee\$5.00	Fee depends on style of checks orderedAt cost
	Temporary Checks (4 per page)\$1.00/page
Teller Services	remperary chesica (1 per page)
Zipper Bags\$3.00	Business Online Banking Service
Night Deposit Lock Bags\$25.00	
Official Checks\$5.00	Essential Online BankingFree
Prepaid Gift Cards\$5.00	Bill PayFree
Reloadable Debit Cards\$5.00	Mobile BankingFree
Retail Online Banking Service	Add any of the following for a flat monthly fee of \$25.00
Online BankingFree	•ACH Origination
Offilite ballkingFree	•Positive Pay
Mobile BankingFree	•Wire Origination
Zelle (Email Address, Mobile Phone)Free	•Remote Deposit Capture
Bill PayFree	°Additional monthly per scanner rental fee\$20.00
* Same Day Payment \$9.95	Or
* Rush Delivery \$14.95	°Purchase (Panini multi feed - At cost)
Table Bollvory 414.50	or have your own compatible scanner,
	additional monthly service fee per scanner\$10.00
	First Tokens IssuedFree
	Replacement Tokens per token\$25.00
	nepiacement rokens per token\$25.00

FACTS

WHAT DOES LIBERTY NATIONAL BANK DO WITH YOUR PERSONAL INFORMATION?

Why?	Financial companies choose how they share your personal information. Federal law gives consumers the right to limit some but not all sharing. Federal law also requires us to tell you how we collect, share, and protect your personal information. Please read this notice carefully to understand what we do.
What?	The types of personal information we collect and share depend on the product or service you have with us. This information can include: Social Security number and Transaction or loss history Account balances and Overdraft history Payment history and Checking account information When you are <i>no longer</i> our customer, we continue to share your information as described in this notice.
How?	All financial companies need to share customers' personal information to run their everyday business. In the section below, we list the reasons financial companies can share their customers' personal information; the reasons Liberty National Bank chooses to share; and whether you can limit this sharing.

Reasons we can share your personal information	Does Liberty National Bank share?	Can you limit this sharing?
For our everyday business purposes such as to process your transactions, maintain your account(s), respond to court orders and legal investigations, or report to credit bureaus	Yes	No
For our marketing purposes to offer our products and services to you	Yes	No
For joint marketing with other financial companies	Yes	No
For our affiliates' everyday business purposes information about your transactions and experiences	No	We don't share
For our affiliates' everyday business purposes information about your creditworthiness	No	We don't share
For our affiliates to market to you	No	We don't share
For nonaffiliates to market to you	No	We don't share

_	4	0
Qι	lestio l	ns?

Call 580-351-2265 or 1-855-351-2265

Who we are	
Who is providing this notice?	Liberty National Bank
What we do	
How does Liberty National Bank protect my personal information?	To protect your personal information from unauthorized access and use, we use security measures that comply with federal law. These measures include computer safeguards and secured files and buildings. We limit access to information to those employees for whom access is appropriate and use other physical and electronic safeguards.
How does Liberty National Bank collect my personal information?	We collect your personal information, for example, when you Open an account or provide account information Apply for a loan or pay us by check Make deposits or withdrawals from your account We also collect your personal information from others, such as credit bureaus, affiliates, or other companies.
Why can't I limit all sharing?	Federal law gives you the right to limit only sharing for affiliates' everyday business purposes- information about your creditworthiness affiliates from using your information to market to you sharing for nonaffiliates to market to you
	State laws and individual companies may give you additional rights to limit sharing.
Definitions	
Affiliates	Companies related by common ownership or control. They can be financial and nonfinancial companies. Our affiliate is B.O.E. Bancshares Liberty National Bank does not share with our affiliates.
Nonaffiliates	Companies not related by common ownership or control. They can be financial and nonfinancial companies. Nonaffiliates we share with can include appraisers and title companies, insurance companies, direct marketing research companies, check printers, and companies that assist us with account benefit programs.
Joint marketing	A formal agreement between nonaffiliated financial companies that together market financial products or services to you. Our joint marketing partners include companies that provide financial products and services.
Other important information	

LIBERTY NATIONAL BANK MAPS OF BRANCH ASSESSMENT AREAS

Delineating the boundaries of the market area of a bank facility is based upon several criteria. Population trends, both past and present, community development, traffic patterns, existing and projected levels of commercial and retail development and other economic growth factors are analyzed.

Liberty National Bank has three assessment areas which consist of the following counties and census tracts.

OKLAHOMA

<u>Lawton MSA – Assessment Area:</u>

County: Comanche

Census Tracts: 1.00, 2.00, 3.00, 4.01, 4.02, 4.03, 5.01, 5.02, 6.00, 7.00, 8.00, 9.00,

10.00, 11.00, 14.00, 15.00, 16.00, 17.00, 19.01, 19.02, 20.01, 20.03, 20.04, 20.05, 21.00, 22.00, 23.01, 23.02, 24.01, 24.03,

24.04, 25.00

County: Cotton

Census Tracts: 8711.00, 8712.00, 9999.99

OKC MSA – Assessment Area:

County: Cleveland

Census Tracts: 2001.00, 2002.00, 2003.00, 2004.00, 2005.00, 2006.01, 2006.02,

2007.00, 2008.00, 2009.00, 2010.00, 2011.01, 2011.02, 2012.01, 2012.02, 2012.03, 2013.01, 2014.03, 2014.04, 2014.05, 2015.05, 2015.07, 2015.08, 2015.09, 2015.10, 2016.02, 2016.03, 2016.04, 2016.07, 2016.09, 2016.10, 2016.11, 2016.12, 2017.00, 2018.01, 2018.02, 2019.02, 2019.03, 2019.04, 2020.02, 2020.04, 2020.05, 2020.06, 2020.07, 2020.08, 2021.02, 2021.04, 2021.05, 2021.06, 2021.07, 2022.01, 2022.03, 2022.05, 2022.06, 2023.01, 2023.02,

2024.02, 2024.03, 2024.04, 2024.05, 2025.00, 2026.00

County: Grady

Census Tracts: 1.00, 4.00, 5.00, 6.00, 7.00, 8.00, 9.01, 9.02, 9.03, 10.00

County: McClain

Census Tracts: 4001.01, 4001.02, 4002.01, 4002.02, 4003.00, 4004.00

Non-MSA – Assessment Area:

County: Caddo

Census Tracts: 1616.00, 1617.00, 1618.00, 1619.00, 1620.00, 1621.00, 1622.00

1623.00, 9999.99

County: Stephens

Census Tracts: 1.01, 1.02, 2.00, 3.00, 4.00, 6.00, 8.00, 9.01, 9.02, 10.00, 11.00

TEXAS

<u>Dallas-Plano-Irving MSA – Assessment Area:</u>

County: Collin

Census Tracts: 301.00, 302.01, 302.02, 302.03, 303.01, 303.02, 303.03, 303.04,

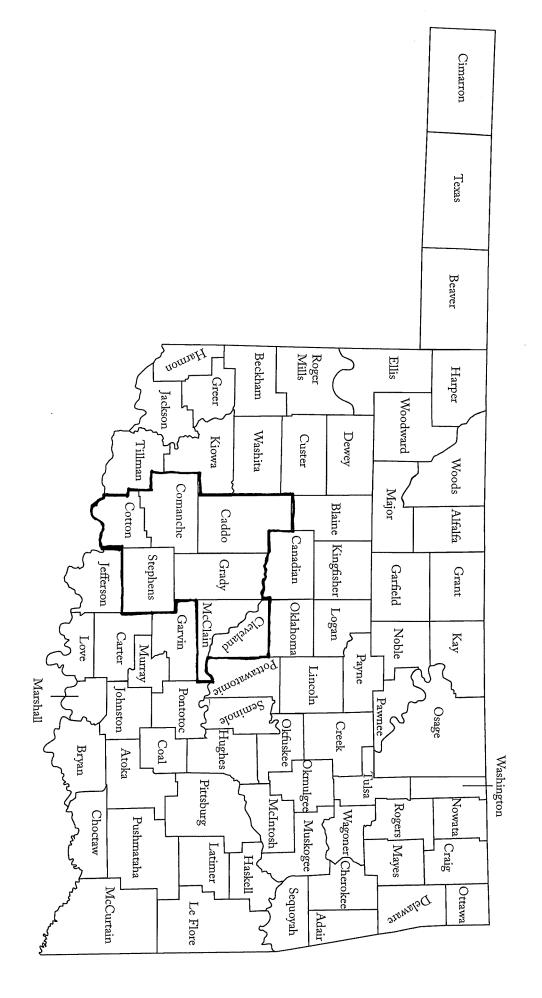
> 303.05, 304.03, 304.04, 304.05, 304.06, 304.07, 304.08, 305.04, 305.05,305.06, 305.07, 305.08, 305.09, 305.10, 305.11, 305.12, 305.13, 305.14, 305.15, 305.16, 305.17, 305.18, 305.19, 305.20, 305.21, 305.22, 305.23, 305.24, 305.25, 305.26, 305.27, 305.28, 305.29, 305.30, 305.31, 306.01, 306.03, 306.04, 306.05, 307.01, 307.02, 308.01, 308.02, 309.00, 310.01, 310.03, 310.04, 311.00, 312.01, 312.02, 313.08, 313.09, 313.10, 313.11, 313.12, 313.13, 313.14, 313.15, 313.16, 313.17, 314.05, 314.06, 314.07, 314.08, 314.09, 314.10, 314.11, 315.04, 315.05, 315.06, 315.07, 315.08,

316.11, 316.12, 316.13, 316.21, 316.22, 316.23, 316.24, 316.25,

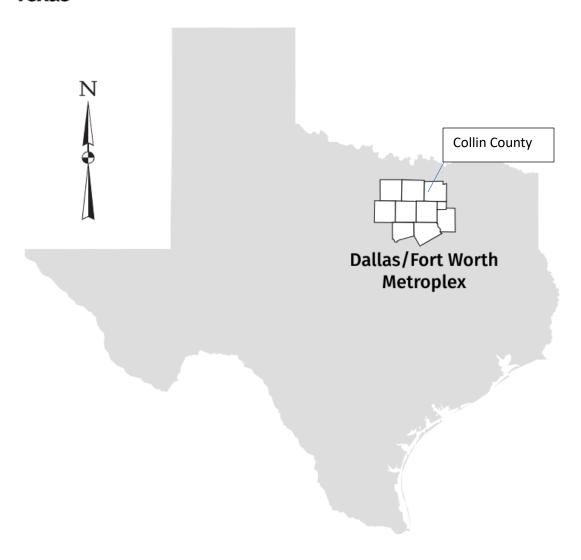
316.26, 316.27, 316.28, 316.29, 316.30, 316.31, 316.32, 316.33,

316.34,316.35, 316.36, 316.37

Oklahoma Counties

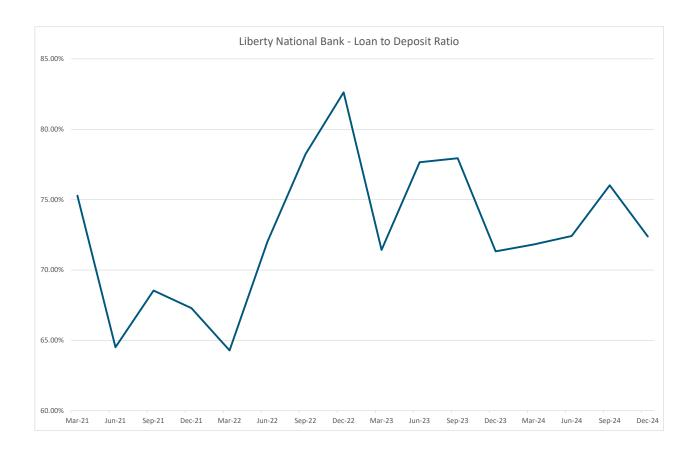


Texas



LIBERTY NATIONAL BANK LOAN to DEPOSIT RATIO

Fourth Quarter December 31, 2		72.39%
Third Quarter September 30, 2		76.03%
Second Quarter June 30, 202		72.42%
First Quarter March 31, 20	2024 24	71.82%
Fourth Quarter December 31, 2		71.33%
Third Quarter September 30, 2	2023 2023	77.95%
Second Quarter June 30, 202		77.66%
First Quarter March 31, 20	2023 23	71.43%
Fourth Quarter December 31, 2		82.63%
Third Quarter September 30, 2	2022 2022	78.24%
Second Quarter June 30, 202		72.02%
First Quarter March 31, 20	2022 22	64.28%
Fourth Quarter December 31, 2	2021 2021	67.29%
Third Quarter September 30, 2	2021 2021	68.54%
Second Quarter June 30, 202	2021 21	64.51%
First Quarter March 31, 20	2021 21	75.28%



LIBERTY NATIONAL BANK HOME MORTGAGE DISCLOSURE ACT NOTICE

The HMDA data about our residential mortgage lending are available online for review. The data show geographic distribution of loans and applications; ethnicity, race, sex, age, and income of applicants and borrowers; and information about loan approvals and denials.

HMDA data for many other financial institutions are also available online. For more information, visit the Consumer Financial Protection Bureau's Web site (www.consumerfinance.gov/hmda).